
RS-702 Two-Channel Beltpack

Analog Partyline Intercom Systems



Key Features

- 2-channel analog beltpack
- XLR-6 line connectors for 2-Channel + Program Audio
- Visual LED indication on top of keypad: Power (green), Call Signal (amber), and Talk Latch (green)
- Tactile buttons for Call and Talk
- Recessed rotary control for Volume with end stops for 270° rotation range
- Concealed, programmable DIP Switches for Latch Talk on Channels A/B, Talk with Call, LEDs Off, Mic Gain, Mic Type, HP Level Off, Min Volume and Call-on Talk
- Program Audio thumbwheel adjustment
- Fully compatible with current and previous models of Clear-Com analog partyline systems
- Low operating current for more beltpack daisy-chaining
- Rugged and strong construction
- "Clear-Com Sound" for intelligible audio

Clear-Com Encore® is an intuitive, robust, plug-and-play partyline intercom system with high-quality "Clear-Com Sound".

Description

The RS-702 is a two-channel analog beltpack that can carry power and audio through the XLR-6 line connector. Each beltpack combines high headroom, low-noise audio and shaped frequency contour (the "Clear-Com Sound") to deliver clear audio.

Operation

The RS-702 features LEDs on top of the beltpack for visual indication of incoming and outgoing call signaling. A mic preamp enables intelligible voice communication for every volume level. Recessed rotary volume control, Talk and Call keys guard against accidental activation. The RS-702 has low operating current to allow for more beltpacks in a daisy-chain. Additionally, a thumbwheel level adjustment is available for Program In.

DIP Switches and LEDs

A concealed DIP switch panel on the back of the beltpack allows the capability to select audio and key options quickly and easily. DIP switches can control features such as switching between electret or dynamic headsets, setting a minimum or off level for headphone output, adjusting volume settings, enabling or disabling LED signals, having Call on Talk or latching the Talk key for Channel A, having Call on Talk or latching the Talk key for Channel B, Channel B Minimum Volume setting. A green LED indicates that the beltpack is powered and a green LED on the Talk key indicates that the microphone is active (Talk is latched). An amber LED indicates a Call signal on the channel.

Improved Design

The RS-702 is designed in a rugged and reliable casing with a retro-design connection to the previous RS-500 Series beltpacks. A belt clip allows a variety of ways to use the beltpack; users can clip it to a belt or lanyard, or users can mount the belt clip to a wall, pole or desk for fixed installations.

Compatibility

The RS-702 is compatible with all Encore partyline products, as well as the PL-Pro line and other partyline systems via Encore interfaces.



RS-702 Two-Channel Beltpack

Analog Partyline Intercom Systems

Technical Specifications

dBu is an absolute measurement. OdBu is referenced to 0.775 volts RMS

Microphone Pre-Amplifier

Mic to Line (without limiter acting)
Frequency Response: 280 – 15kHz ± 3dB

Microphone output to line - Audio Level (-50dBm Electret input): -9dBm

Microphone output to line – Distortion: <0.1% Microphone output to line – Signal to Noise: >65dB

Clear-Com Sound: Yes

Headphone Amplifier

Frequency Response – Line to Headphone: 150 – $20kHz \pm 3dB$ Headphone input from line – Audio Level (-9dBm Electret input): 7dBm

 $\label{eq:headphone} \begin{tabular}{ll} \mbox{Headphone input from line - Distortion: $<0.5\%$ \\ \mbox{Headphone input from line - Signal to Noise: $>$50dB$ \\ \end{tabular}$

Earphone to Mic - Crosstalk: >80dB

Sidetone - Adjustment Range (-80db mic input): >45dB

Keypad Indicators

Power: Green LED
Talk A and B: Green LED
Call A and B: Orange LED

Connectors

Intercom Line: (2) 6-pin XLR-M-F

Switchcraft pin layout*

Pin 1: Common

Pin 2: PL Power (+28V DC)

Pin 3: PL Ch-B Pin 4: PL Ch-A

Pin 5: Program Audio + Pin 6: Program Audio -

Each intercom channel should be an individually shielded pair

Headset: 4-pin XLR-M Pin 1: Mic - (Mic Common)

Pin 2: Mic + Pin 3: Spkr-

Pin 4: Spkr+ (and 0.5*VCC DC, supply between Pin 4 and Pin 1)

Powe

Input Voltage Range: 12-30V DC Input Current (Idle): <=25mA Input Current (Max): <=40mA

Call Voltage

16.5V DC

Minimum Voltage Needed: 3.3V

Environmental

32° - 158°F (0° - 70°C)

Relative Humidity: 0 - 90%, non-condensing

Dimensions

3.4 x 4.5 x 1.7in (HxWxD) (86 x 114 x 43mm)

Weight

10.5oz (0.30kg)

*IMPORTANT: XLR Connector Compatibility

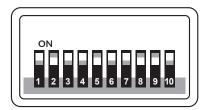
Clear-Com products featuring 6-pin XLR connectors utilize the Switchcraft XLR pin layout. Compatible connectors are available from manufacturers, such as Switchcraft and Neautrik, yet compatibility must be verified. Neutrik 6-pin XLR connectors must include "S" in the part number to ensure compatibility.



RS-702 Two-Channel Beltpack

Analog Partyline Intercom Systems

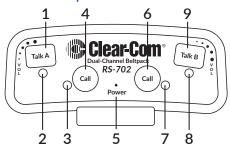
RS-702 DIP Switches



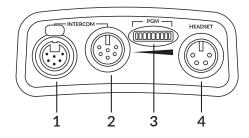
RS-702 Dip Switches

- Mic Type ON = Dynamic (default) OFF = Electret
- 2. Headset Output Level ON = High OFF = Low (default)
- 3. Min Volume Channel A ON = Mute at min level (default)
 OFF = Not silent at min level
- LEDs On/Off
 ON = LEDs normal operation (default)
 OFF = All LEDs dark
- 5. Call-on Talk Enable Channel A ON = Call occurs when talk on OFF = No call when talk on (default)
- 6. Talk Latch Enable Channel A ON = Latch enabled (default) OFF = Latch disabled
- Min Volume Channel B ON = Silent at min level (default) OFF = Not silent at min level
- 8. Not Used in RS-702
- 9. Call-on Talk Enable Channel B ON = Call occurs when talk on OFF = No call when talk on (default)
- 10. Talk Latch Enable Channel B ON = Latch enabled (default) OFF = latch disabled

RS-702 Top



RS-702 Bottom



Legend

Top

- Ch A Talk Key
- Ch A Talk Key LED
- Ch A Call Key LED 3.
- Ch A Call Key 4.
- 5. Power LED
- 6. Ch B Call Key
- 7. Ch B Call Key LED
- Ch B Talk Key LED
- Ch B Talk Key

Bottom

www.clearcom.com

© 2021 Clear-Com LLC. All rights reserved.

registered trademarks of Clear-Com LLC.

- Intercom Line In
- 2. Intercom Line Out
- 3. Program In Thumbwheel
- 4. **Headset Connector**

Order Code

RS-702





www.clearcom.com/ encore-knowledge-center/

